



Active learning in annotating micro-blogs dealing with e-reputation

Jean-Valère Cossu^{1,3,4}, Alejandro Molina-Villegas^{2,3}, Mariana Tello-Signoret²

¹Vodkaster, France ²Conacyt, Mexico ³Université d'Avignon, France ⁴My Local Influence, France

*Corresponding author: jvcossu@gmail.com

DOI: 10.18713/JIMIS-010917-3-2 Submitted: 05/07/2017 - Published: 05/09/2017 Volume: **3** - Year: **2017** Issue: **Digital Contextualization** Editors: Frédéric Lebaron, Brigitte Le Roux, Fionn Murtagh, Evelyn Ruppert

Résumé

Elections unleash strong political views on Twitter, but what do people really think about politics? Opinion and trend mining on micro blogs dealing with politics has recently attracted researchers in several fields including Information Retrieval and Machine Learning (ML). Since the performance of ML and Natural Language Processing (NLP) approaches are limited by the amount and quality of data available, one promising alternative for some tasks is the automatic propagation of expert annotations. This paper intends to develop a so-called active learning process for automatically annotating French language tweets that deal with the image (i.e., representation, web reputation) of politicians. Our main focus is on the methodology followed to build an original annotated dataset expressing opinion from two French politicians over time. We therefore review state of the art NLP-based ML algorithms to automatically annotate tweets using a manual initiation step as bootstrap. This paper focuses on key issues about active learning while building a large annotated data set from noise. This will be introduced by human annotators, abundance of data and the label distribution across data and entities. In turn, we show that Twitter characteristics such as the author's name or hashtags can be considered as the bearing point to not only improve automatic systems for Opinion Mining (OM) and Topic Classification but also to reduce noise in human annotations. However, a later thorough analysis shows that reducing noise might induce the loss of crucial information.

Keywords

Opinion Mining, Online Reputation Monitoring, Active Learning, Machine Learning, Human Annotation, Methodology, Sentiment Analysis, Topic Categorization, Natural Language Processing

I INTRODUCTION

In the last decade, there has been a historical change in the way we express our opinion. In a world of online networked information, people are getting used to talk about anything and everything on a multitude of participative social media : forums, reviews, blogs, micro-blogs, etc., user-generated contents in the form of reviews, ratings and any other form of opinion, should be dealt with OM, Pak and Paroubek (2010). Usually, it is a positive or negative judgment towards a product, formulated by an explicit vote score between one and five stars and/or implicitly by means of natural language (e.g., "I like the speed of this printer."), Hu and Liu (2004). Recently, using human labeled datasets, the SemEval challenges included tasks about Aspect Based Sentiment Analysis, Pontiki *et al.* (2015) using words, terms and sentences as they are naturally expressed in reviews and tweets.

Since information control has moved to users, OM on micro-blogs such as Twitter has also become very popular to predict future trends. Afterwards, each act of a public entity is scrutinized by a powerful global audience, Jansen *et al.* (2009). Therefore, OM had then been used in broader and more difficult contexts such as reputation and politics, Wang *et al.* (2012). This led to the creation of an emerging research trend towards Online Reputation Monitoring, Burton and Soboleva (2011). However analyzing reputation about companies and individuals is a challenging task requiring a complex modeling of these entities (e.g. company, politician). Moreover in the case of tweets there are no explicit ratings to be directly used in an opinion processing. This explains the need for new Reputation Monitoring tools and strategies which also become an interesting way to process large amounts of opinions about various kind of entities, Malaga (2001).

Currently, market research employing user surveys is typically performed and traditional Reputation Analysis, Glance *et al.* (2005); Hoffman (2008) is a costly task when done manually. Processing large amounts of reputation data is a real challenge not only to deal with specific requirements in Information Retrieval or OM, but also to understand important issues in political science, Gerlitz and Rieder (2013); Boyadjian (2014). Politics have already been addressed in previous works but mostly in English, German or Spanish, Kato *et al.* (2008); O'Connor *et al.* (2010); Metaxas *et al.* (2011); Park *et al.* (2011); Wang *et al.* (2012); Jungherr *et al.* (2012); Villena Román *et al.* (2013); Hendricks and Schill (2014); Pla and Hurtado (2014) and more recently with Bulgarian, Smailović *et al.* (2015). As far as we know, nothing in French has been done from a machine learning perspective until now.

The work presented in this paper is oriented towards the extraction of opinions together with their target aspects on French political tweets focusing on the two main candidates in the last presidential election in France, in May 2012. This work involved academics as well as industrial partners, including end users (politics researchers) who have been involved in the whole process (from design to evaluation). In contrast to previous research, the scientific contribution is threefold.

- Firstly, we collaborate with experts in political science in order to design a full annotation framework and usage scenarios. This will lead to an annotated seed dataset with the involvement of specialists in political science. The annotations are aspect-oriented polarity for reputation. In other words, the opinion expressed on a specific aspect is linked to a dedicated attribute of the entity.
- Secondly, we develop dedicated automated classification techniques able to deal with short texts and aspect-oriented opinion statements related to French politics. Our approach

2

relies on automatic propagation of the reduced set of expert annotations we just described among larger collections of tweets.

- Thirdly, we intend to study the impact of automatic label proposal on the annotator assessments and investigate the classification performances. Our propagation approach deals with three key issues about active learning while building a large annotated data set :
 - Identify and remove noise introduced by human annotators,
 - Use data abundance,
 - Harmonize label distribution across data and entities, Xu et al. (2007).

The rest of the paper is organized as follows. Section II provides an overview of related works. In Section III we detail the annotation platform and give basic statistics of the first annotated set. We then study the main characteristics of crowd-sourced annotations about politics in Section IV. In Section V we propose a new pseudo-active learning algorithm for bias correction to improve the quality of annotations and the automatic annotation procedure to increase the final amount of labeled data. Section VI introduces use cases evaluation of our algorithm. Finally, we conclude and give some research directions.

II RELATED WORK

2.1 Tweets mining

Previous works on reputation monitoring in tweet collections and streams have been made to extract sets of messages requiring a particular attention from a reputation manager, Amigó *et al.* (2013). For example, recent contributions to this issue on Twitter data have been done in the context of the 2013-14 editions of Replab¹ and TASS² challenges where the lab organizers provide a framework to evaluate Online Reputation Management systems on Twitter.

Reputation polarity is substantially different from standard sentiment analysis, since both author, facts and opinions have to be considered. The goal is to find what implications a piece of information has on the reputation of a given entity regardless of whether the message contains an opinion or not (i.e. news just factually reporting wrong governance decision). To illustrate, if ten humans disagree on the sentiment of a given text, it then issues if what is acceptable or relevant for one individual is the same for others. Multilingual aspects, cultural factors and context awareness are among the main challenges of sentiment natural language text classification when dealing with reputational micro-blogs.

Furthermore, topic detection is used to guess the topic of the text or the aspect linked to the opinion with two possibilities : one among those of a predefined set of categories or classes, so as to be able to assign the reputation level of the company into different facets, axes or points of view of analysis. Another employing users networks and text similarities to build message groups and consider the topic as the concept expressed by the key features (terms extracted) of each group. Nevertheless, in micro blogging, due to the 140 characters limit, messages are often allusive with few words making both tasks harder.

2.2 Data building

Crowd-sourcing is an increasingly popular and collaborative approach for acquiring research annotated corpora with the idea of collecting annotations from volunteer contributors, this is an advantage over expert-based annotation. Although designing such a dataset of training examples

^{1.} http://www.limosine-project.eu/events/replab2013

^{2.} http://www.sepln.org/workshops/tass/2014/tass2014.php

has proven quite an interesting challenge, Amigó *et al.* (2013), Villena Román *et al.* (2013), it is still expensive and relatively inaccurate. The background literature, Walter and Back (2013) focuses on central points which describe a current research issue. Indeed, although the use of paid-for crowd-sourcing approach is intensifying³, the reuse of annotation guidelines, task designs, and user interfaces between projects is still problematic, since these are usually not available for the community despite their important role in result quality. Moreover, the cost to define a single annotation task remains quite a substantial challenge for crowd-sourcing projects.

Literature is also full of innovative approaches about definition of crowd-sourcing success, especially on how to evaluate the results and the application of text mining approaches. Much recent researches focused on the reliability and applicability of crowd-sourcing annotations for NLP, Wang *et al.* (2013). Previous works using so-called active learning, Settles (2012) have been done to automatically build high-quality annotated datasets on twitter monitoring, Carrillo-de Albornoz *et al.* (2014). Most part of research projects leave behind them a small annotated corpus and a large amount of unlabeled data. The small data set can be used as bootstrapping for systems, Di Fabbrizio *et al.* (2004) but how can we make use of the remaining unlabeled set? The idea is to utilize the unlabeled examples by adding labeled data which has been well studied in the last decade, Blum and Mitchell (1998); McCallumzy and Nigamy (1998).

In our case, as manual annotation is a costly work, we use state-of-the-art approaches to build and improve a dataset. Text mining is then not only applied to handle the issue of semisupervised annotation but also to fulfill an optimal semi-supervised selection of the messages we want to submit for manual annotation. To answer these key issues, we have designed a protocol which aims to automatically annotate tweets and extract semantic relationships between the expressed polarity and the aspect. In addition to a dataset, we also provide a full open-source annotation platform⁴ and its design. This design comprises different processes such as data selection, formal definition and instantiation of the reputation.

III CROWD-SOURCED ANNOTATION STAGE

3.1 Annotation platform for E-Reputation Analysis of tweets in French

To analyze the public image of French politicians in Twitter we designed an annotation platform where users are given tweets and are asked to first identify the opinion passage; then to assign it to a polarity and finally to identify its specific aspect target. Our Web architecture, shown in Figure 1, is based on the three-tier models which allow a quick adaptation to any annotation needed because mostly the top-most level source code must be modified.

System demo can be tested at http://dev.termwatch.es/~molina/sentaatool/ info/systeme_description.html. Figure 2 shows the interface used during the annotation of tweets and its main components :

1. **Tweet area** allows selection but not modification.

2. **Polarity buttons** assign the polarity of a selected passage and make appear a target text bar when pressed.

3. **Targets section** contains one editable target text bar for each selected passage showing the color depending on the polarity.

^{3.} With the emergence of platforms such as Amazon Mechanical Turk www.mturk.com

^{4.} http://dev.termwatch.es/~imagiweb/index.php

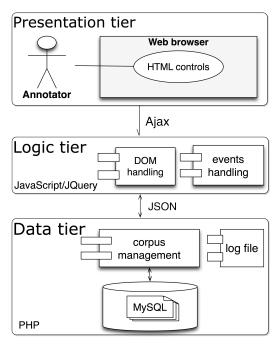


FIGURE 1: System architecture.

4. Restart button restores the interface to initial conditions.

5. Send button sends the annotations to the database and displays the next tweet to analyze.

6. **Confidence radio buttons** allow annotators to indicate if the tweet is out of context. Useful if the corpus was extracted automatically.

Cibles	4 Recommencer 5 Envoyer	Opinion
1: Sarkozy	● Concerne l'image de Nicolas Sarkozy ● Ne concerne pas l'image de Nicolas Sarkozy	positif
	By Mickaël Ve #LeDébat	négatif
3	Les candidats seront au coude à coude. Personnellement aprés avoir hésité dans la bataille violente de l'entre deux tours, je décide de renouveler ma confiance à Nicolas Sarkozy. Mon opinion a basculé grace à l'excellente interview de ce matin sur EUROPE 1. Nous avons besoin d'une France forte face à la crise Nous devons réduire nos déficits Nous ne pouvons pas prendre le risque de nous retrouver comme l'Espagne ou la Grece. Mr Sarkozy ne traite pas les électeurs du FN de pestiférés1 mais ne fait pas crédit à l'entreprise familliale Le Pen Le Président enfin maitrise bien l'anglais ² et c'est un atout majeur pour les discussions avec les autres chefs d'Etat.	→1

FIGURE 2: A system for the annotation of tweets polarity in French.

3.2 Annotation design

Designing the set of appropriate aspects is a key element of the whole annotation process. This step has been done under the supervision of experts in political sciences. The following 9

aspects have finally been selected to describe French politicians : attribute ⁵, assessment, skills, ethic, injunction ⁶, communication, person, political line, project, adding the entity itself and the case of no aspect belonging to this list. The aspects are moreover decomposed into sub-aspects such as polls and support in case of attribute, which signifies the entity's features expressed in pools and supports. At all 23 sub-aspects have been created for this fine-grained description and reporting. The polarity levels vary from very positive (positive) to (negative) very negative opinions, with a neutral opinion (used for facts reports). We also considered an ambiguous opinion for undecidable cases.

3.3 First annotated dataset, descriptive Statistics

Here we provide some statistics about the first dataset (more detailed statistics are available in, Velcin *et al.* (2014)). This dataset⁷ consists of 11527 manual annotations expressing the opinion describing two French politicians over time, 5286 annotations for François Hollande (**FH**) and 6241 annotations for Nicolas Sarkozy (**NS**).

Data has been annotated by 20 academics from various fields, Table 1 provides some additional details. It is interesting to notice that NLP researchers and people from industry focus on terms or N-grams with shorter annotations (in terms of selected passages) probably following respectively algorithm schemes and keywords extraction for dashboards. While at the same time, engineers and politics researchers tend to select larger parts of text. To handle the subjectivity

Domain	Annotators	Annotations	Average passage length
Computer Science (Engineer)	3	2649	90
Computer Science (Data Mining)	6	1174	82.2
Computer Science (IR)	3	273	86.5
Computer Science (NLP)	2	1747	75.3
Energy	2	1070	68.1
Politics	4	3407	89.9
Total	22	11527	82.5

TABLE 1: Number of annotators and annotations from each domain.

of annotators, we allowed a tweet to be annotated at most three times by different annotators. It also happens that the same content (in case of retweet) has been annotated several times by the same annotator which allows us to evaluate the annotator's consistency (details are given below). 7.283 unique tweets (6.369 unique contents) are annotated, of which 48% are annotated only once, 46% twice, 6% three times or more. But, is this enough? How much are these examples really informative?

3.3.1 Opinions

For a reasonable analysis, as observed in the literature for comparable annotation tasks, Carrillode Albornoz *et al.* (2014); Villena Román *et al.* (2013), we consider only three polarity levels by grouping positive/very positive and negative/very negative, and by ignoring ambiguous opinions. On the whole dataset opinions are biased to the negative with a slight difference between the two entities; for example, 47% of the opinions about **NS** are negative for 20% positive and

^{5.} Poll results and comments

^{6.} Call for voting

^{7.} The raw dataset is available there : http://mediamining.univ-lyon2.fr/velcin/ imagiweb/dataset.html

around 53% are negative for **FH** while 14% are positive. The neutral class distribution is equivalent for both candidates with 32%. However, in the period just before the election (mid-May 2012), the negativity about FH decreases to 41% while that of **NS** increases to 52%. After the election (June to December 2012), the negativity about **FH** increases dramatically to 72% as the positivity collapses to 5%. Per month distributions are summarized in Table 2. This justifies the necessity of temporal analysis related to the image, with well-split time periods.

	Hollande			Sarkozy		
Date	Positive	Neutral	Negative	Positive	Neutral	Negative
March	.27	.28	.45	.18	.36	.46
April	.25	.36	.39	.20	.34	.46
May	.25	.34	.41	.19	.29	.52
June	.10	.31	.59	.40	.50	.20
July	.13	.35	.52	.24	.25	.50
August	.8	.31	.61	.23	.30	.46
September	.8	.32	.60	.26	.33	.42
October	.10	.36	.54	.21	.33	.46
November	.7	.34	.59	.17	.32	.52
December	.5	.23	.72	.20	.31	.49

TABLE 2: Polarity distribution across the time on the annotated set from March to December 2012.

3.3.2 Aspects

The 9 aspects are globally well distributed. As a global class, the entity aspect dominates with 23%, followed by political line and ethic with 13 and 11% respectively. The evolution of the frequency of each aspect according to time is interesting. Some aspects are much more dependent on time such as injunction and communication obtaining very high frequencies just before the election and disappearing after. Both candidates obtained positive opinions for the injunction because this aspect is dedicated to the clear encouragement or warning (rare) about voting for an entity. On the contrary, for the communication FH obtained a better score compared with his competitor.

3.3.3 Annotator bias and disagreements

The manual annotations may reflect the subjectivity of each annotator because of the granularity of the labels. Despite the task's difficulty, the annotator's low-confidence indicator was only used for 10% of the annotations and related to the "ambiguous" polarity level. As it was not properly used, we reconsidered the quality of mainly non-expert annotations on different aspects. While for a machine a word sequence will match a unique model or a weighted number of models, the language acquisition skills of humans result to a multidimensional experience. Then, annotating is dependent from annotator's language acquisition skill. Analyzing the annotation disagreement among annotators for each tweet would provide us with a better understanding of the opinion properties. Considering this, we try to analyze the problem at the content level by taking a closer look at the annotations from the text level. We can now observe more severe disagreement for a unique content since annotators may have different backgrounds and points of view on the same document

We assume here that we do not need to explore the idea of recalibrated annotator judgment to more closely match expert behavior or to exclude some annotators from the process. If polarity disagreement is less than 20%, disagreements on aspects (including sub-aspects) exceed 60% with a basic analysis. Things get worse when considering the cascade, disagreements increase dramatically on the polarity-aspect. This is explained on one hand by natural language variability, the background knowledge of the annotator that may make him interpret a hidden meaning of the message while others did not notice the irony. On the other hand it comes from the concept variability. It can be illustrated with the case 'Sarkozy-Kadhafi' which has been correctly tagged as ethic by the two annotators, but the chosen sub-aspect differs (ethic : honesty vs. ethic : case). A typical example for polarity, despite the guidelines, can be a tweet that describes the result of a public poll. If the poll is in favor of a candidate, some annotators give a positive (resp. negative) polarity while others give a neutral polarity since they consider this information as a fact.

Things become interesting when looking how annotators labeled a repeated content. For each content annotated more than five times we can observe that there is on average one annotation different from the others, annotator's consistency is estimated to be around 80%. It illustrates the fact that different aspects can be selected depending on the individual point of view but also offers us the possibility to see the trends of an annotator. As the annotation stage lasted over several weeks it will be subject to variation.

IV INTELLIGENT ANNOTATION FRAMEWORK

We described within this study how we exploit text mining techniques to analyze a real-world data sample from Twitter. As mentioned before, one difficulty is to have enough data and information to build models for employing machine-learning approaches. Despite the recent advances and good practical results, improvements remain to be achieved. "How much is enough?" is still an open question. Our main objective is to bootstrap machine learning techniques using limited annotated data to detect how a given entity is perceived. Then, to follow-up Active Learning minds and enhance data informativeness on the time, we also experiment with some approaches to apply recommendation system's adaptation to re-build models on the fly.

An important fact is that this public perception is not static and may change in time which implies to adapt models. However, experts in political science need a huge amount of tweets to release a deep, complete and reliable analysis over time. Therefore, getting involved on such an annotation campaign is not possible in financial terms. In our case it has been decided that both NLP and political researchers will work jointly in a pseudo-active learning process. To achieve this objective, we set a semi-automated step which aims at evaluating the quality of text mining technique submissions. These automatic suggestions are then compared to real-world results, that is to say expert committee decisions to validate our algorithms. These choices have been submitted to validation through a couple of experiments (see Section 6.2).

4.1 Data Diversity

Our objective is then to train machine learning techniques using human behaviors in order to propagate their knowledge and automatically label forthcoming data. Something important before handle a large unannounced data set is to be sure about the training set reliability. As reported by the literature, Artstein and Poesio (2008) and as we have just seen, human annotations of language features and concept are prone to human errors. These errors need to be considered in the model learning process since it is well known that the quality of manual annotation is critical when it comes to train automatic methods. We assume that the objective is not to build the most reliable dataset in the meaning of a particular aspect but to build a consistent dataset

8

 Data: Large amount of unlabeled tweet

 Result: Large amount of labeled tweet

 Small amount of tweets are manually labeled;

 while Not enough labeled data or insufficient classifiers' performance do

 Build models with the labeled data;

 Classify a subset of unlabeled data;

 Select and send a sample of automatic classification outputs for manual confirmation;

 if Automatic classification is sufficient then

 |
 Annotation for the whole dataset;

 else
 |

 Go back to the beginning with more labeled data for learning;

 end

 Algorithm 1: Annotation process.

regarding to the upcoming analysis we want. For the training step, instead of misleading the automatic algorithms, we can consider that this situation will reflect the diversity of interpretation. We could consider that a message conveys two messages (e.g. two topics with each a different opinion) by the multi-label, Tsoumakas and Katakis (2006)) but we made the questionable assumption that one tweet = one opinion and one topic. Because when it comes to the evaluation set, it is critical to agree about only one reference. When working with learning and data mining on text contents we have to keep a high variability in the data distribution (in terms of contents and labels) to prevent falling into a biased distribution that will lead us in over-training and then to overvalue our systems. It is also difficult to distinguish the real informative examples (from the non-informative ones), and the fact that it will only be possible to annotate content similar to labeled ones is an important drawback. Regarding the cost of a such annotation stage we need to maximize the effectiveness of each annotation by having certified label on the largest vocabulary as possible. This step can be seen as text processing since each content is cleaned in order to detect duplicate messages and ignore them for the further annotation steps. For a more focused work on aspects (e.g. statistics about voting) we keep a track of all duplicates in order to propagate the annotation.

4.2 Harmonization

4.2.1 Annotators-based decisions

It is still possible to estimate the task difficulty with inter-annotation agreement measures such as Kappa, Kohen (1960); Cohn *et al.* (1994); Koehn and Knight (2003); Sabou *et al.* (2014) but once disagreements have been identified what can be done? In our case, each tweet has been annotated from one to three times and as we before noted severe disagreements at text level we have chosen a majority-based rule system. For each annotated content with divergent annotations, we selected, whenever possible, the human annotation that has a relative majority according to :

Label frequency > 1/Number of labels

(1)

4.2.2 Profiles-based decisions

For a given tweet, none of the labels has the majority therefore we have chosen to work at the user level (as shown in figure 3).

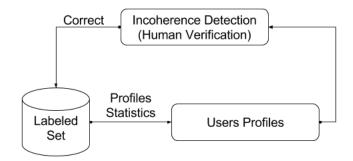


FIGURE 3: Annotation errors corrections with users profiles.

An important aspect in social networks is the possibility for users to answer each other thus building their own network. We can consider as an extra feature that a user belongs to a group or has the same opinion (or aspect) as the person to whom he or she responds or re-tweets. Moreover, considering the political dimensions of the data set, we assume that in a short time period gossipers expressing their revulsion about one candidate cannot find something positive in only one message. We then need to pay attention to these annotations. For instance, we can consider users having more than 100 negative messages related to a given entity. We can hardly imagine the next tweet to be positive and even if it has been annotated as such, it may be withdrawn or submitted to a new validation. This process can be seen as smoothing the user point of view, even if we know that this is an assumption is not always verified. Some NLP analysis has also been considered with a few nicknames such as nainportekoi (dwarf + anything with bashing) or hollandouillette (contraction between Hollande and sausage which also means stupid).

Although this method might be the first step towards specific processing for polarity, we are not able to apply it on the aspect classification task, since tweets' authors are not only talking about one specific aspect. A similar method can then be considered for hashtags since it has been proven that hashtags often carry specific topic information, Brun and Roux (2014).

4.2.3 Contents-based decisions

We also investigated contents-based correction making use of the statistical information. In particular we first investigated sentiments carried by hashtags, e.g. #LesSocialos is always associated with negative opinion about FH, tweets containing this hashtag annotated as positive should draw attention. Hashtags are used to label groups and topics on Twitter; they can be categorized into three types :

- Topic hashtags, used to annotate coarse topics, e.g. #LeDebat (#TheDebate) #Karachi (case);
- Sentiment hashtags, e.g. #Idiot (#Idiot), #Deception (#Disappointment), #LesSocialos (#socialists - with bashing) and various stylish forms of umpitoyable, umpitres, umpopcorn (bashing UMP party);
- Sentiment-topic hashtags, which captures both sentiment and target topic, e.g. #ViveHollande (#LongLiveHollande), #SarkoOnTaime (#SarkoWeLoveYou) #Nabot (#dwarf with bashing).

Then, in addition to hashtag, we considered statistical NLP, Sparck Jones (1972); Salton and Buckley (1988) with N-grams to compose the tweet discriminant bag-of-words (BOW) representation using normalized, inverse term frequencies (tf-idf), Robertson (2004) and Gini criterion, Cossu *et al.* (2015); Torres-Moreno *et al.* (2012). We consider that a tweet requires additional attention when the most discriminant terms it contains are not corresponding to its label. For instance we used the statistical information to correct annotations considering terms such as : "au-secours sarko revient" (Help Sarko is coming back), "sarkocasuffit" (Sarko that is enough) directly and negatively related to NS. Rather than considering french domain-specific lexicons such as those mentioned by, Smeaton (1999); Pla and Hurtado (2014) for English and Spanish, this approach is more flexible and requires less resources.

V SETTING-UP MACHINE LEARNING FRAMEWORK : ISSUES AND CHALLENGES

5.1 Machine Learning Committee-based correction

Unlike, Dagan and Engelson (1995), we consider a different committee-based validation composed by several classifiers which are described above under the very light supervision. Domain non-specialist check different random samples of system outputs to validate the process. Some studies worked well in the first direction, such as, Liere and Tadepalli (1997) where the authors obtained 2- to 30- fold reductions of the amount of human annotation needs for text categorization.

After the rules-based corrections, for all remaining cases we now resort to several classifiers used to "self annotate" the training corpus. A wide number of methods have already been explored to correct the bias of annotators. Having multiple annotators is a case that we allow, however an important fact here is that we do not consider annotations as gold standard reference and we can question them especially if none of them has a true label of the systems agreed on. We assume that classifier outputs can be considered as several additional referees for a committee-based validation at the same level as human annotators (as described in figure 4) in different way such as leave one out process. In the self annotating corpus, we observed that for

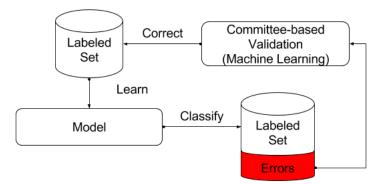


FIGURE 4: Annotation errors detection with machine learning.

the original set classifiers are not able to find the correct label for a part of the set. For instance with the cosine distance Accuracy and μ F-Score to be respectively .84 and .87 for FH, .84 and .83 for NS. From these classification errors we distinguished several cases :

- 1. All system agreed on a label different from the human annotations;
- 2. A majority agreed on a label different from the human annotations;
- 3. No agreement;

Based on the majority rule expressed above, we now consider for the two first cases (around 60%) the prediction of the classifiers as the new "reference" annotation for the tweet. In the last case tweets are submitted again for human verification. It is interesting to notice that except for some ironic tweets, after the correction classifiers are now able to find the correct label for a very high majority of tweets obtaining more than .98 in each measure.

5.1.1 Classifiers

For the purpose of this experiment and following the background literature, Cossu *et al.* (2015), we investigated statistical NLP, Sparck Jones (1972); Salton and Buckley (1988). N-grams also compose the tweet discriminant bag-of-words (BOW) representation using normalized (tf) inverse term frequencies (tf-idf) and Gini criterion, Cossu *et al.* (2015); Torres-Moreno *et al.* (2012). The statistical BOW approach is used to compute the similarity of a given tweet to each class BOW and rank tweets according to Jaccard index, cosine distance and the score provided by several classifiers (Poisson-based classifier, Hidden Markov Model) Cossu *et al.* (2013). We also proposed a kNN-based classification method that uses the same discriminant factor as the one used in the BOW representation. We match each *d* document from the test collections to the K-most similar *d* documents in the training set using Jaccard index and cosine distance to measure document similarity. The K most similar tweets vote for their class according to their similarity with the tested tweet.

Rather than selecting the best hypothesis we considered all output scores provided by classifiers for each class. Then all scores have been normalized, between 0 and 1, so that they can be merged considering a linear combination, weighted linear combination and multi-criterion optimization methods, Lamontagne and Abi-Zeid (2006); Batista and Ratte (2012). The combination procedure follows two rules :

- 1. maximize the confidence of automatic annotation by using combined classifier scores,
- 2. follow the label distribution observed in the training set.

We consider a specific combination for each entity and sub-task (polarity or aspect).

5.1.2 Metrics

The absolute values from confusion matrix are used to calculate usual text mining metrics as Accuracy. Which although it is easy to interpret, it is nevertheless easy to be cheated under unbalanced test sets. For instance, a non-informative method returning all tweets in the same class (all "*NEGATIVE*" in our case), may have high accuracy. We also compute an average F-Score, based on Precision and Recall for each class, typical in categorization tasks which is calculated as follows :

$$F_Score = \frac{\sum_{c} \frac{2 \times (\operatorname{Precision}_{c} \times \operatorname{Recall}_{c})}{\operatorname{Precision}_{c} + \operatorname{Recall}_{c}}}{\operatorname{Number of classes}}$$
(2)

5.1.3 Datasets

We divided the corpus into two parts, chronologically sorted : training (Tr) and development (D). D was built with the 3 last months (approx. 800 unique contents associated with each entity).

This initial subset has been extended to more unlabeled tweets extracted from Jan. 2012 to Dec. 2014 :

— A first set concerning FH containing 240k tweets (around 6700 tweets per month)

— A second set concerning NS containing 81k tweets (around 2500 tweets per month) This new data is used for the validation process and the experts need them for drawing conclusions at large scale by using the prototype. Around 3000 tweets have randomly been selected each month over 21 months from January 2012 to December 2013 which led to 51020 unique contents for FH (and 16050 for NS) to provide background context for systems. All tweets from 2014 will form our validation set which will be reviewed by experts (see below).

5.1.4 Integrating users information

For the users concerned by profiles-based annotation corrections, we considered a smoothing in the machine learning approaches (as summarized in figure 5). We first added a class tag in the bag-of-words of the future tested tweets (which represents the main polarity they were associated with, by the classifiers in the BOW of their tweets). Nevertheless this tag implies that the user will not change his mind. To prevent this bias and also accept that people can change their mind without breaking the BOW robustness, we then added the user identifier with its associated classes' probabilities, Li *et al.* (2011). This way, by looking at the past of this user, we penalize the contribution the non-majority class without closing doors to a further change in user's mind. Since, we are in an Active process, as time goes on it will automatically return on the premise that one user has only one opinion.

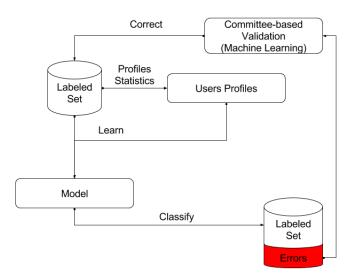


FIGURE 5: Combining Machine Learning and users profiles in the annotation correction process.

5.2 Wrap-up

Table 3 summarizes the corrections made. Although NS only possess 17% additional raw annotations regarding FH, it concentrates much more corrections regarding the opinions while conversely the trend is reversed with respect to the aspects. We can mainly explain this with the label distribution since the positive classes are not really existing with FH, it lower the task's complexity. ML and content-based approaches did not help much to improve the annotation-correction process for the opinion detection issue while profile statistics appeared to play a key role. In addition, it is interesting to notice that for NS even after a committee statement it was still impossible to agree on a label for some messages which were finally rejected. Finally in many cases regarding aspects, neither rules, ML approach nor the committee were able to agree and an additional referee was asked to provide a supplementary annotation.

13

Correction Type	# of correction		
Polarity	Hollande	Sarkozy	
Contents-based	30	15	
Rules-based with annotators	15	71	
Rules-based with nickname	141	446	
Rules-based with ML	24	25	
Rules-based with Hashtags	13	38	
Committee-based	101	411	
Reject	1	9	
Total	324	1015	
Aspects	Hollande	Sarkozy	
Aspects Contents-based	Hollande 0	Sarkozy 28	
-			
Contents-based	0	28	
Contents-based Rules-based with annotators	0 885	28 372	
Contents-based Rules-based with annotators Rules-based with nickname	0 885 0	28 372 3	
Contents-based Rules-based with annotators Rules-based with nickname Rules-based with ML	0 885 0 103	28 372 3 217	
Contents-based Rules-based with annotators Rules-based with nickname Rules-based with ML Rules-based with Hashtags	0 885 0 103 0	28 372 3 217 6	
Contents-based Rules-based with annotators Rules-based with nickname Rules-based with ML Rules-based with Hashtags Committee-based	0 885 0 103 0 94	28 372 3 217 6 25	

TABLE 3: Numbers of corrections for each candidate and each task.

Table 4 summarizes the correction with regard to the annotators groups. It is interesting to note several points. We can observe a major difference between NS and FH, in the first case (NS), there are more opinion corrections (since it is a 3 class problem while FH holds two polarity levels having only poll and injunction as positive examples). Whereas in the second case FH holds much more mistakes on aspects mainly concentrated between assessment, political line and project but also between skills and communication. For NS aspects mistakes appear to be limited between ethic and person. Annotations on tweets concerning NS presents more stability between aspect and opinion with similar error rates.

Concerning groups of annotators, there are several tiers, for aspects with FH, engineers are leading while politics and IR researchers missed something. Conversely, with regards to opinion, IR researchers made less mistakes doing even better than politics. The situation is quite different with NS, because error rates for opinions are quite similar between groups with a lead for engineers. However for aspects, IR researchers group still obtain the lower results and politics fall short with the lead.

After all changes introduced by the process described above, the polarity distribution from the original set can be altered. In the period after the election (*June to December 2012*), the negativity about **FH** increases dramatically to 79% near the end of the year while there was only 5% left in positivity. We then study the impact of the harmonization process described above on the results of classifiers on the last tweets of the dataset considered here as test set (as if we were simulating incoming data or temporal expansion). In other words, we consider improvement in the output of polarity assignment to evaluate the gain offered by the harmonization process. cosine performances then increased for both FH and NS from respectively F-Score and Accuracy .37, .60 to .44, .69 and .40, .46 to .43, .51 the relatively small size of the test set did not permit us to compute significance test. In a next experiment we have annotated the large set of

# Hollande - FH							
Domain	Annotations	Aspect corr.	Polarity corr.	Corr. Rate	Corr. Rate		
C.S. (Engineer)	1298	294	71	.227	.055		
C.S. (Data Mining)	982	246	80	.251	.081		
C.S. (IR)	89	33	3	.371	.034		
C.S. (NLP)	741	243	38	.328	.051		
Energy	536	158	29	.295	.054		
Politics	1640	446	104	.328	.051		
Total	5286	1420	325	-	-		
	# Sarkozy - NS						
Domain	Annotations	Aspect corr.	Polarity corr.	Corr. Rate	Corr. Rate		
C.S. (Engineer)	1351	207	188	.153	.139		
C.S. (Data Mining)	1632	266	312	.163	.191		
C.S. (IR)	182	43	30	.236	.165		
C.S. (NLP)	772	135	106	.175	.137		
Energy	534	100	99	.187	.185		
Politics	1767	250	272	.141	.154		
Total	6238	1001	1007	-	-		

TABLE 4: Overview of annotations and corrections within each groups of annotators. C.S. stands for Computer Science.

unlabeled tweets and considered these new annotated data as new training material and retried polarity assignment on our small test-set. Regardless of its size, this training set may not be completely reliable, performances for FH respectively reached F-Score and Accuracy .46, .66. Moreover, observed improvements for positive and neutral tweets prove that our propagation do contain relevant information that improves the polarity classification and that was missing on the original set.

5.3 Expansion, temporal propagation

Now that the training set has been corrected, we can use our classifiers to annotate a large set of unlabeled messages (as summarized in figure 6). The unlabeled examples can be used with unsupervised or supervised learning methods to improve the classification performance and the correction of the labeled examples by applying the above rules according to a principle of homogeneity at content and user level.

Additionally we considered 'outliers' which are examples that differ from the rest of the data. In our case in terms of agreement or content. We first considered **excluded-outliers** as tweets that neither systems or annotators agreed on the same label. These tweets will be ignored because of understanding shortages. We also excluded unique contents with no common words with other contents and with the labeled set. A second interpretation of **reliable-outliers** is to respectively consider tweets for which every system agreed on the same label by adding them in the labeled set before iterating, Spina *et al.* (2015). These 'reliable-outliers' were verified by human annotator which agreed on automatically chosen label. After this step, as we consider them reliable enough to be used as models, these tweets were no longer candidates for a next manual annotation step (as shown in figure 7).

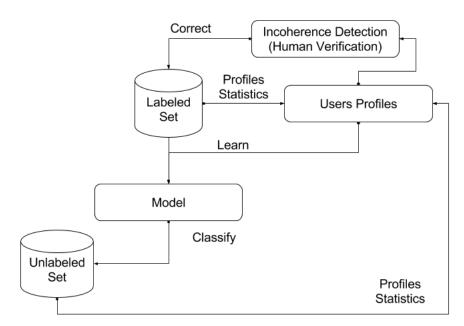


FIGURE 6: Temporal expansion to improve users profiles.

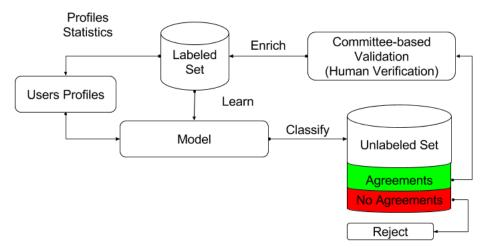


FIGURE 7: Outliers Detection Process.

VI EVALUATION

6.1 Evaluation data

We consider as test data set a selection of 5200 tweets in 2013 (430 each month) for NS and 3600 tweets (March and April 2013) for FH. These selected tweets were automatically annotated with the workflow presented below and were also manually reviewed by an expert in political science following the annotation guidelines (as summarized in figure 8). Note that, for the entity NS, we divided the set in two parts : a first one where the automatic label was completely hidden to the annotator (similarly to raw tweets annotation), and a second one where the automatic label was shown to the annotator (validation/correction stage if it was wrong). The test set of entity FH was validated following this second scheme. Below, we compare the expert annotation with the hypotheses automatically produced. The goal of this setup is twofold, first we intend to evaluate the performance of machine learning approach in an operating scenario. Secondly, we want to estimate how much an annotator can be influenced (or not) by automatic suggestion during the validation step.

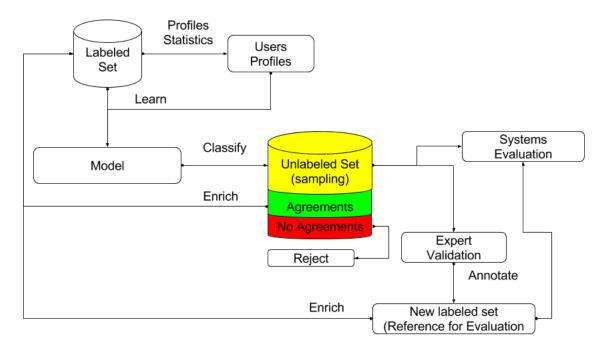


FIGURE 8: Summary of the evaluation process.

6.2 Results

As preliminary experiments, we first report in Table 5 the system performances for the classification tasks (polarity and aspect respectively) on the two studied entities on our test sets. To keep things simple we only report the performances of a cosine-based approach and the combination of all machine learning techniques used during the annotation process. Although there is a significant improvement in the evaluation of the classification, the most important is that the combination of classifiers also appear to be robust enough to handle the large variety of hypotheses.

Then, regarding the fact that the annotator was able to see the automatic label (or not for half of NS tweets) when he was annotating the tweets, differences are not significant for the polarity classification (Accuracy between .62 and .63 for combination of classifiers). Although as the task of annotating the tweet according to only one aspect is difficult, so we can consider that the annotator validated the proposed aspect by convenience because it was not so wrong even if there could have been another possible choice. F-S for *Combination* was situated at .25 when the annotator was not able to see the automatic label, and .33 in the second case, given the number of aspects the difference is quite significant.

Opinion	FH		NS	
Sys	F-S	Acc	F-S	Acc
Cosine	.535	.754	.504	.617
Combination	.535	.757	.520	.620
Aspects	FH		NS	
Sys	F-S	Acc	F-S	Acc
Cosine	.367	.468	.280	.463
Combination	.369	.473	.269	.451

TABLE 5: Systems performances in terms of F-Score with entity-specific models for opinion classification and global models for aspects classification. In additional experiments, we tried to switch and combine entities models. That is to say predict NS polarity using NS, or FH or FH+NS training set. The aim of these experiments is to test how well the method can perform without proper training material or with opposite sentiment. For the polarity classification, the results were obviously lower with combined and switched models than with the entity specific models. Trying to classify FH tweets with FH models leads to a F-S value of .52 and around .66 Accuracy while FH+NS models stay a bit lower with respectively .48 and .64, considering only NS models. Cf. performances collapsing at .41 for both metrics. Indeed, in terms, for example, of political balance sheet and project, what can be seen as a positive statement about one candidate may be rather negative for the opposite side whereas it is expressed with the same words. Conversely, we have considered that aspects do not depend on a specific entity but have a consistent cross-entity behavior. Consequently, we considered both entities altogether to address the aspect-oriented classification issue. Combined models appeared to be a semantic enrichment and show a slight improvement in classification performance for both entities. This led us to then consider and report only combined models performances.

VII CONCLUSION AND PERSPECTIVES

Depending on the domain it is applied on Sentiment Detection. This task is even more difficult when it comes to combine it with the specific aspects. In this paper, we presented an approach to annotate a French political opinion dataset from annotation design to machine learning experiments.

First, we have shown that we can improve our dataset and obtain good classification performances even though statistical methods are without linguistic and domain specific processing. That makes our approach easily applicable to other languages and dataset. Instead of addressing a more complex modeling, experiments reported in this paper have shown that by considering additional Twitter Features combined to light knowledge, this can provide a robust support to improve both annotation quality and classification performance.

We employed methods known to remain simple but also reported to obtain results as good as the ones proposed so far with the state-of-the-art approaches on comparable issues, Cossu *et al.* (2015). We demonstrated our approach efficiency by comparing automatic aspect-oriented opinion annotation of tweets to label that have been proposed by experts in political science.

As the need for in-domain annotated data still persists we hope that the methods and tools presented here will help researchers in their quest of bigger and better dataset. Solving this problem could help prevent from annotator bias and errors and minimize human oversight, by implementing more sophisticated computer-based annotation work-flows, coupled with in-built control mechanisms and low supervision. Such infrastructure needs to be reusable. Further on, we would like to extend our approach on simultaneously predicting the polarity and the aspect it is associated with.

ACKNOWLEDGMENTS

This work was funded by French ANR project ImagiWeb (under ref. ANR-2012-CORD-002-01) and Ministère de Sciences du Mexique, Conacyt (founding 211963). The authors would like to thank Dr Eric Sanjuan, Pr Marc El-Beze and the whole Imagiweb team especially Dr Caroline Brun.

Références

- Amigó E., De Albornoz J. C., Chugur I., Corujo A., Gonzalo J., Martín T., Meij E., De Rijke M., Spina D. (2013). Overview of replab 2013 : Evaluating online reputation monitoring systems. In *Information Access Evaluation*. *Multilinguality, Multimodality, and Visualization*, pp. 333–352. Springer.
- Artstein R., Poesio M. (2008). Inter-coder agreement for computational linguistics. *Computational Linguistics* 34(4), 555–596.
- Batista L. B., Ratte S. (2012). A multi-classifier system for sentiment analysis and opinion mining. In Proc. of the 2012 International Conference on Advances in Social Networks Analysis and Mining, pp. 96–100. IEEE Computer Society.
- Blum A., Mitchell T. (1998). Combining labeled and unlabeled data with co-training. In *Proceedings of the eleventh annual conference on Computational learning theory*, pp. 92–100. ACM.
- Boyadjian J. (2014). Twitter, un nouveau «baromètre de l'opinion publique»? Participations 8, 55-74.
- Brun C., Roux C. (2014). Decomposing hashtags to improve tweet polarity classification [in french]. In *Proceedings of TALN 2014 (Volume 2 : Short Papers)*, pp. 473–478. Association pour le Traitement Automatique des Langues.
- Burton S., Soboleva A. (2011). Interactive or reactive? : marketing with Twitter. *Journal of Consumer Marke*ting 28(7), 491–499.
- Carrillo-de Albornoz J., Amigó E., Spina D., Gonzalo J. (2014). Orma : A semi-automatic tool for online reputation monitoring in twitter. In *Advances in Information Retrieval*, pp. 742–745. Springer.
- Cohn D., Atlas L., Ladner R. (1994). Improving generalization with active learning. *Machine learning 15*(2), 201–221.
- Cossu J.-V., Bigot B., Bonnefoy L., Morchid M., Bost X., Senay G., Dufour R., Bouvier V., Torres-Moreno J.-M., El-Bèze M. (2013). Lia@replab 2013. In *CLEF*.
- Cossu J.-V., Janod K., Ferreira E., Gaillard J., El-Bèze M. (2015). NLP-based classifiers to generalize experts assessments in e-reputation. In *International Conference of the Cross-Language Evaluation Forum for European Languages Experimental IR meets Multilinguality, Multimodality, and Interaction*, pp. 340–351. Springer.
- Dagan I., Engelson S. P. (1995). Committee-based sampling for training probabilistic classifiers. In *Proceedings* of the Twelfth International Conference on Machine Learning, pp. 150–157. The Morgan Kaufmann series in machine learning, (San Francisco, CA, USA).
- Di Fabbrizio G., Tur G., Hakkani-Tür D. (2004). Bootstrapping spoken dialog systems with data reuse. In *Proceedings of the 5th SIGdial Workshop on Discourse and Dialogue, Cambridge, MA, April.*
- Gerlitz C., Rieder B. (2013). Mining one percent of twitter : Collections, baselines, sampling. M/C Journal 16(2).
- Glance N., Hurst M., Nigam K., Siegler M., Stockton R., Tomokiyo T. (2005). Deriving marketing intelligence from online discussion. In *Proceedings of the eleventh ACM SIGKDD international conference on Knowledge discovery in data mining*, pp. 419–428. ACM.
- Hendricks C., Schill D. (2014). *Presidential Campaigning and Social Media : An Analysis of the 2012 Campaign*. Oxford University Press.
- Hoffman T. (2008). Online reputation management is hot-but is it ethical. Computerworld, February, 1-4.
- Hu M., Liu B. (2004). Mining and summarizing customer reviews. In *Proceedings of the tenth ACM SIGKDD international conference on Knowledge discovery and data mining*, KDD '04, pp. 168–177. ACM.
- Jansen B. J., Zhang M., Sobel K., Chowdury A. (2009). Twitter power : Tweets as electronic word of mouth. *Journal of the American society for information science and technology* 60(11), 2169–2188.
- Jungherr A., Jürgens P., Schoen H. (2012). Why the Pirate Party won the German election of 2009 or the trouble with predictions : A response to Tumasjan, A., Sprenger, to, Sander, PG, & Welpe, in 'predicting elections with Twitter : What 140 characters reveal about political sentiment'. *Social Science Computer Review 30*(2), 229–234.
- Kato Y., Kurohashi S., Inui K., Malouf R., Mullen T. (2008). Taking sides : User classification for informal online political discourse. *Internet Research* 18(2), 177–190.
- Koehn P., Knight K. (2003). Empirical methods for compound splitting. In Proceedings of the Tenth Conference

on European Chapter of the Association for Computational Linguistics - Volume 1, EACL '03, Stroudsburg, PA, USA, pp. 187–193. Association for Computational Linguistics.

- Kohen J. (1960). A coefficient of agreement for nominal scale. Educ Psychol Meas 20, 37-46.
- Lamontagne L., Abi-Zeid I. (2006). Combining multiple similarity metrics using a multicriteria approach. In *Advances in Case-Based Reasoning*, pp. 415–428. Springer.
- Li F., Liu N., Jin H., Zhao K., Yang Q., Zhu X. (2011). Incorporating reviewer and product information for review rating prediction. In *IJCAI*, Volume 11, pp. 1820–1825.
- Liere R., Tadepalli P. (1997). Active learning with committees for text categorization. In AAAI/IAAI, pp. 591–596.
- Malaga R. A. (2001). Web-based reputation management systems : Problems and suggested solutions. 1(4), 403–417.
- McCallumzy A. K., Nigamy K. (1998). Employing em and pool-based active learning for text classification. In *Proc. International Conference on Machine Learning (ICML)*, pp. 359–367.
- Metaxas P. T., Mustafaraj E., Gayo-Avello D. (2011). How (not) to predict elections. In *Privacy, Security, Risk and Trust (PASSAT) and 2011 IEEE Third International Conference on Social Computing (SocialCom), 2011 IEEE Third International Conference on*, pp. 165–171. IEEE.
- O'Connor B., Balasubramanyan R., Routledge B., Smith N. (2010). From tweets to polls : Linking text sentiment to public opinion time series. In *International AAAI Conference on Weblogs and Social Media*.
- Pak A., Paroubek P. (2010, may). Twitter as a corpus for sentiment analysis and opinion mining. In N. C. C. Chair), K. Choukri, B. Maegaard, J. Mariani, J. Odijk, S. Piperidis, M. Rosner, and D. Tapias (Eds.), *Proceedings* of the Seventh International Conference on Language Resources and Evaluation (LREC'10), Valletta, Malta. European Language Resources Association (ELRA).
- Park S., Ko M., Kim J., Liu Y., Song J. (2011). The politics of comments : predicting political orientation of news stories with commenters' sentiment patterns. In *Proceedings of the ACM 2011 conference on Computer* supported cooperative work, pp. 113–122. ACM.
- Pla F., Hurtado L.-F. (2014). Political tendency identification in twitter using sentiment analysis techniques. In *Proc. of COLING*.
- Pontiki M., Galanis D., Papageorgiou H., Manandhar S., Androutsopoulos I. (2015, June). Semeval-2015 task 12 : Aspect based sentiment analysis. In *Proceedings of the 9th International Workshop on Semantic Evaluation* (SemEval 2015), Denver, Colorado, pp. 486–495. Association for Computational Linguistics.
- Robertson S. (2004). Understanding inverse document frequency : on theoretical arguments for idf. *Journal of documentation 60*(5), 503–520.
- Sabou M., Bontcheva K., Derczynski L., Scharl A. (2014). Corpus annotation through crowdsourcing : Towards best practice guidelines. In *Proc. LREC*.
- Salton G., Buckley C. (1988). Term-weighting approaches in automatic text retrieval. Information processing & management 24(5), 513–523.
- Settles B. (2012). Active learning. Synthesis Lectures on Artificial Intelligence and Machine Learning 6(1), 1–114.
- Smailović J., Kranjc J., Grčar M., Žnidaršič M., Mozetič I. (2015). Monitoring the twitter sentiment during the bulgarian elections. In *Data Science and Advanced Analytics (DSAA), 2015. 36678 2015. IEEE International Conference on*, pp. 1–10. IEEE.
- Smeaton A. F. (1999). Using NLP or NLP resources for information retrieval tasks. In Natural language information retrieval, pp. 99–111. Springer.
- Sparck Jones K. (1972). A statistical interpretation of term specificity and its application in retrieval. *Journal of documentation* 28(1), 11–21.
- Spina D., Peetz M.-H., de Rijke M. (2015). Active learning for entity filtering in microblog streams. In SIGIR 2015 : 38th international ACM SIGIR conference on Research and development in information retrieval.
- Torres-Moreno J., El-Bèze M., Bellot P., Béchet F. (2012). Opinion detection as a topic classification problem. In É. Gaussier and F. Yvon (Eds.), *Textual Information Access : Statistical Models*, pp. 337–368. Wiley-ISTE. URL:http://eu.wiley.com/WileyCDA/WileyTitle/productCd-1848213220.html.

- Tsoumakas G., Katakis I. (2006). Multi-label classification : An overview. *International Journal of Data Warehousing and Mining : Concepts, Methodologies, Tools, and Applications 3*, 64–74.
- Velcin J., Kim Y., Brun C., Dormagen J., SanJuan E., Khouas L., Peradotto A., Bonnevay S., Roux C., Boyadjian J., Molina A., Neihouser M. (2014). Investigating the image of entities in social media : Dataset design and first results. In *Proceedings of Language Resources and Evaluation Conference (LREC)*, Reykjavik, Iceland, pp. 818–822.
- Villena Román J., Lana Serrano S., Martínez Cámara E., González Cristóbal J. C. (2013). Tass-workshop on sentiment analysis at sepln. *Comité Editorial 50*, 37–44.
- Walter T. P., Back A. (2013). A text mining approach to evaluate submissions to crowdsourcing contests. In System Sciences (HICSS), 2013 46th Hawaii International Conference on, pp. 3109–3118. IEEE.
- Wang A., Hoang C. D. V., Kan M.-Y. (2013). Perspectives on crowdsourcing annotations for natural language processing. *Language resources and evaluation* 47(1), 9–31.
- Wang H., Can D., Kazemzadeh A., Bar F., Narayanan S. (2012). A system for real-time twitter sentiment analysis of 2012 u.s. presidential election cycle. In *Proceedings of the ACL 2012 System Demonstrations*, ACL '12, pp. 115–120. Association for Computational Linguistics.
- Xu Z., Akella R., Zhang Y. (2007). *Incorporating diversity and density in active learning for relevance feedback*. Springer.